

## **RP-BS-Series Rack and Pinion Actuator**

#### **Application**

 Stainless steel rack and pinion utilized with industrial and sanitary valves for quarter turn actuation in industrial, food/beverage, and pharmaceutical applications

#### **Features**

- Replaceable top and bottom PTFE pinion bearings ensure low friction
- 304 SS construction for excellent chemical and corrosion resistance
- Travel stops provide ± 4° travel adjustment
- Precision cast stainless steel pistons are guided through full face engagement with the pinion and piston guide
- NAMUR slotted shaft is standard to provide a self-centering positive drive for positioners or a variety of switches
- Drive pinion is one-piece stainless steel alloy shaft with precision machined gear teeth for precise control



### **Specifications**

- · Maximum pressure rating: 120 PSI
- NBR elastomer (standard) temperature range: -4°F to 180°F (-20°C to 82°C)
- FKM elastomer (optional) temperature range: -4°F to 302°F (-20°C to 150°C)
- · Available in:
  - Double acting
  - Spring return (standard CW air actuated)
  - Spring return (optional CCW air actuated)

### **Actuator Weights Chart**

Model Size	Double Acting (lbs.)	Spring Return (lbs.)
045	5.0	5.5
060	8.0	8.5
085	14.0	14.5
105	25.5	27.0
125	38.5	40.5
140	63.5	65.5
160	80.0	83.0



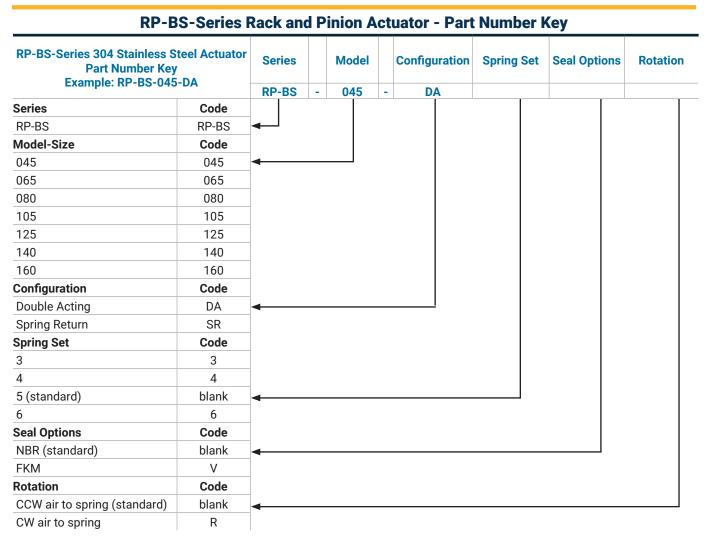
## **RP-BS Spring Return Torque Chart (in-lbs.)**

Size	Spring Per Side	Spring Torque		40	PSI	60	PSI	80 PSI		100 PSI	
	(5 STD)	End	Break	End	Break	End	Break	End	Break	End	Break
	3	35	57	14	36	50	72	86	108	121	143
RP-BS-045-SR	4	47	77			30	60	66	96	101	131
KP-B3-045-5K	5	60	96					47	83	82	118
	6	71	115							63	107
	3	67	136	35	104	120	189	206	275	291	360
DD DC 06E CD	4	90	182			74	166	160	252	245	337
RP-BS-065-SR	5	112	227					115	230	200	315
	6	135	273							154	292
	3	167	273	97	203	282	388	467	573	652	758
DD DC 000 CD	4	223	364			191	332	376	517	561	702
RP-BS-080-SR	5	279	456					284	461	469	646
	6	335	547							378	590
	3	346	574	50	278	362	590	675	903	987	1215
DD DO 105 OD	4	461	766			170	475	483	788	795	1110
RP-BS-105-SR	5	576	956					293	673	605	985
	6	692	1141							420	869
	3	651	1141	73	563	681	1171	1288	1778	1895	2385
DD DC 105 CD	4	869	1522			300	953	907	1560	1514	2167
RP-BS-125-SR	5	1080	1902					527	1349	1134	1956
	6	1301	2283							753	1735
	3	808	1859	175	1226	1192	2243	2209	3260	3226	4277
DD DO 140 CD	4	1071	2487			564	1980	1581	2997	2598	4014
RP-BS-140-SR	5	1345	3107					961	2723	1978	3740
	6	1610	3726							1359	3475
	3	1522	2098	895	1580	2420	3131	4022	4682	4657	6233
DD D0 440 05	4	2035	3133			1720	2618	3122	4169	4822	5720
RP-BS-160-SR	5	2550	3690					2467	3654	3588	5205
	6	3054	4893							3333	4701

NOTE: 5 springs per side is standard

## **RP-BS Double Acting Torque Chart (in-lbs.)**

Size	40 PSI	60 PSI	80 PSI	100 PSI	120 PSI	
RP-BS-045-DA	71	107	143	178	214	
RP-BS-065-DA	171	256	342	427	512	
RP-BS-080-DA	370	555	740	925	1110	
RP-BS-105-DA	624	936	1249	1561	1873	
RP-BS-125-DA	1214	1822	2429	3036	3643	
RP-BS-140-DA	2034	3051	4068	5085	6102	
RP-BS-160-DA	3102	4653	6204	7755	9306	

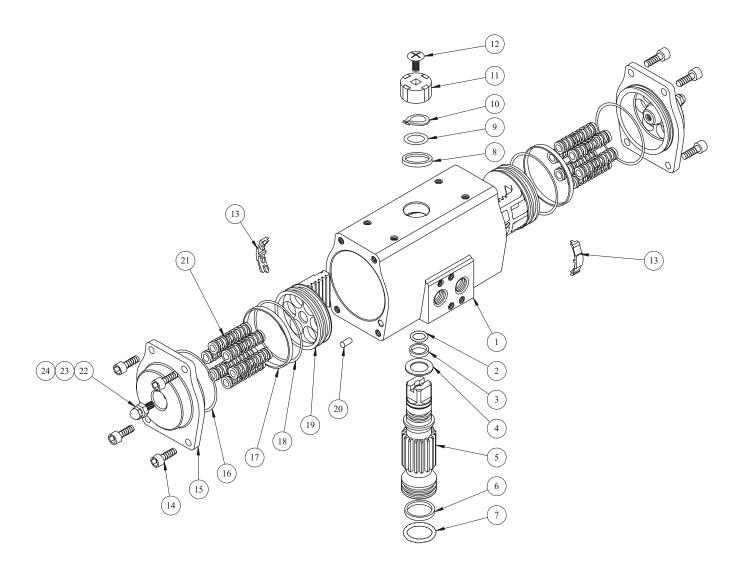


RP-BS-Series Rack and Pinion Actuator - Spring Set Kit Part Number Key

RP-BS-Series Series Spi Number Ko Example: RP-BS-	ey	Series	Model	Kit	Spring Set Quantity
Example: Ki Bo	040000	RP-BS	- 045	SŞ	5
Series	Code				
RP-BS	RP-BS ◀				
Model-Size	Code				
045	045				
065	065				
080	080				
105	105				
125	125				
140	140				
160	160				
Kit	Code				
Spring Set Kit	SS ◀				
Spring Set Quantity	Code				
3	3				
4	4				
5 (standard)	5				
6	6				



## **RP-BS-Series Rack and Pinion Actuator - Bill of Materials**

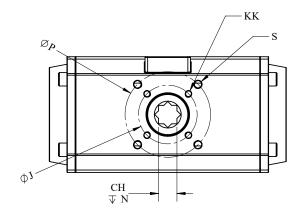


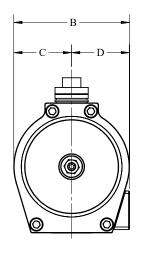
Item	Description	Material	Quantity
1	Body	CF8	1
2	O-ring (pinion top)	NBR	1
3	Breaing (pinion top)	Polyoxymethylene	1
4	Inside washer	Polyoxymethylene	1
5	Pinion	304 SS	1
6	Bearing (pinion bottom)	Polyoxymethylene	1
7	O-ring (pinion bottom)	NBR	1
8	Outside washer	Polyoxymethylene	1
9	Thrust washer	304 SS	1
10	Circlip	304 SS	1
11	Indicator	Plastic (ABS)	1
12	Indicator screw	Plastic (ABS)	1

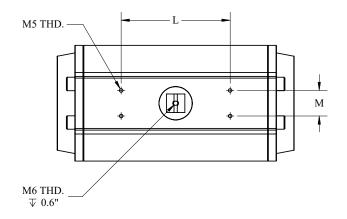
Item	Description	Material	Quantity
13	Guide (piston)	Nylon 66	2
14	End cap screw	304 SS	8
15	End cap	CF8	2
16	O-ring (end cap)	NBR	2
17	Bearing (piston)	Polyoxymethylene	2
18	O-ring (piston)	NBR	2
19	Piston	304 SS	2
20	Plug	NBR	2
21*	Spring	Piano wire	0-12
22	Adjustment screw	304 SS	2
23	O-ring (adjustment screw)	NBR	2
24	Nut (adjustment screw)	304 SS	2

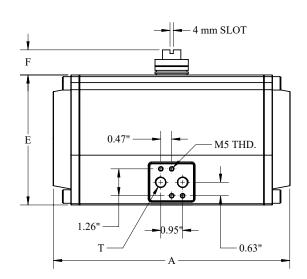
<sup>\*</sup> For spring return only

# **RP-BS-Series Rack and Pinion Actuator - Dimensions**









Size	A (in)	B (in)	C (in)	D (in)	E (in)	F (in)	CH (mm)	J	L (in)	N (in)	M (in)	Р	S	Т	KK
045	7.6	2.6	1.2	1.2	2.6	0.8	11	F03	3.2	0.6	1.2	F05	M6x10	1/4" NPT	M5x8
065	7.3	2.9	1.4	1.4	3.2	0.8	14	F05	3.2	0.6	1.2	-	M6x10	1/4" NPT	-
080	8.4	4.0	1.9	1.9	4.2	0.8	17	F05	3.2	0.7	1.2	F07	M8x13	1/4" NPT	M6x10
105	10.5	4.8	2.3	2.3	5.2	0.8	22	F07	3.2	0.8	1.2	-	M8x13	1/4" NPT	-
125	12.2	5.4	2.7	2.7	6.1	1.2	22	F07	5.1	1.0	1.2	F10	M10x16	1/4" NPT	M8x13
140	19.3	6.3	3.1	3.1	6.9	1.2	27	F10	5.1	1.2	1.2	F12	M12x20	1/4" NPT	M10x16
160	21.1	6.9	3.4	3.4	7.8	1.2	27	F10	5.1	1.2	1.2	F12	M12x21	1/4" NPT	M10x16



# **RP-BS-Series Rack and Pinion Actuator - Repair Kits**

Kit Type	Part Number
	RP-045SS-RKB
	RP-065SS-RKB
Cool/Dooring Wit (NDD Chandord)	RP-080SS-RKB
Seal/Bearing Kit (NBR Standard)	RP-105SS-RKB
	RP-125SS-RKB
	RP-140SS-RKB
	RP-045SS-RKV
	RP-065SS-RKV
Cool/Dooring Wit (FVM Optional)	RP-080SS-RKV
Seal/Bearing Kit (FKM Optional)	RP-105SS-RKV
	RP-125SS-RKV
	RP-140SS-RKV

NOTE: All kits are qty 1 kit/actuator

Repair kits contain the following item numbers from the bill of materials: 2, 3, 4, 6, 7, 8, 13, 17, and 18

Notes



### **Limited Warranty**

DIXON VALVE & COUPLING COMPANY, LLC (herein called "Dixon") warrants the products described herein and manufactured by Dixon to be free from defects in material and workmanship for a period of one (1) year from date of shipment by Dixon under normal use and service. Its sole obligation under this warranty being limited to repairing or replacing, as hereinafter provided, at its option any product found to Dixon's satisfaction to be defective upon examination by it, provided that such product shall be returned for inspection to Dixon's factory within three (3) months after discovery of the defect. The repair or replacement of defective products will be made without charge for parts or labor. This warranty shall not apply to: (a) parts or products not manufactured by Dixon, the warranty of such items being limited to the actual warranty extended to Dixon by its supplier; (b) any product that has been subject to abuse, negligence, accident, or misapplication; (c) any product altered or repaired by others than Dixon; and (d) normal maintenance services and the replacement of service items (such as washers, gaskets, and lubricants) made in connection with such services. To the extent permitted by law, this limited warranty shall extend only to the buyer and any other person reasonably expected to use or consume the goods who is injured in person by any breach of the warranty. No action may be brought against Dixon for an alleged breach of warranty unless such action is instituted within one (1) year from the date the cause of action accrues. This limited warranty shall be construed and enforced to the fullest extent allowable by applicable law.

Other than the obligation of Dixon set forth herein, Dixon disclaims all warranties, express or implied, including but not limited to any implied warranties of merchantability or fitness for a particular purpose, and any other obligation or liability. The foregoing constitutes Dixon's sole obligation with respect to damages, whether direct, incidental, or consequential, resulting from the use or performance of the product.

Some products and sizes may be discontinued when stock is depleted or may require a minimum quantity for ordering.

### **Limits of Liability**

This brochure is intended as a product offering. It is not intended to be a user or technical manual. Information in this brochure is subject to change without notice. All users and distributors of products sold through this brochure should contact Dixon with questions of use, compatibilities, coupling procedures, and life of product. Our full-time engineering and test staff are always available to recommend uses and to assist distributors and users with any questions.



### Safety



Safety logos, which appear throughout our catalog, are used as a reminder that the user should carefully review for the appropriateness of the product for the media, application, and environment in which it will be used.

NOTE: Because of the health hazards associated with contamination and lead content in drinking water systems, Dixon couplings, unless otherwise specifically approved, are not recommended for potable water service and should not be used in applications where drinking water will contact the wetted surfaces of the coupling.

All Dixon products are shipped in cartons with the following warning:

"WARNING: This product contains lead, a chemical known to the State of California to cause cancer and birth defects or other reproductive harm."

### **Trademark**

Delrin® and Zytel® are registered trademarks of E.I. duPont Nemours and Company.

Kalrez® is a registered trademark of DuPont Dow Elastomers.

All other trademarks appearing in the Dixon illustrated product list are the property of their respective owners.

### Copyright

Copyright © 2024 by Dixon Valve & Coupling Company, LLC

All rights reserved. This book is copyrighted material. Use, reproduction or copying of it by anyone other than Dixon® is strictly forbidden without its express written consent.

NOTE: Reasonable care has been taken in preparing this catalog. Dixon Valve & Coupling Company, LLC reserves the right to make corrections.



# **Dixon Sanitary**

N25 W23040 Paul Road, Pewaukee, WI 53072

Phone: 800.789.1718 Fax: 800.789.4046

Email: sanitarysales@dixonvalve.com

dixonvalve.com



© 2024 DVCC

Printed in the USA

DSEPRG2024\_RPBS\_Rev1